





ENVIRONMENTAL PRODUCT DECLARATION

In accordance with ISO 14025 and EN 15804 for:

CAM-FLO ES

MADE IN SLOVAKIA

Programme:	The International EPD® System, www.environdec.com
Programme operator:	EPD International AB
EPD registration number:	S-P-04954
Publication date:	2021-11-15
Valid until:	2026-11-15



Programme information

PRODUCT CATEGORY RULES (PCR): PCR 2012:01 Construction products and construction services; version 2.33 of 2020-09-18, valid until 2021-12-31

PCR REVIEW WAS CONDUCTED BY: Technical Committee of the International EPD® System. Contact via info@environdec.com

INDEPENDENT THIRD-PARTY VERIFICATION OF THE DECLARATION AND DATA, ACCORDING TO ISO 14025:2006:

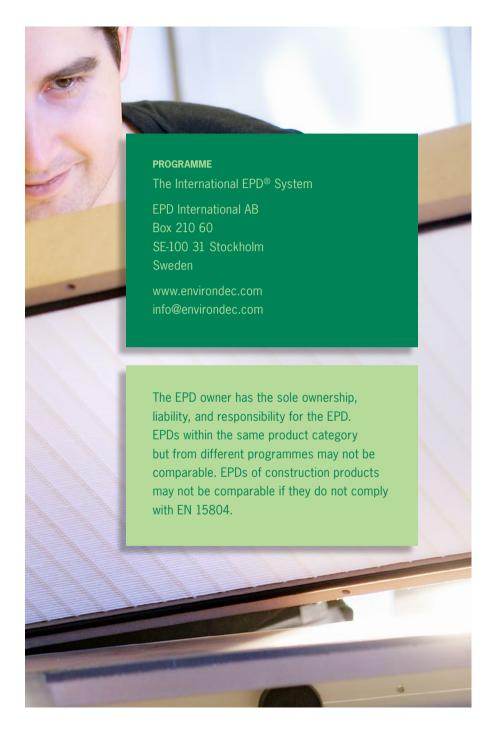
EPD process certification

LCA STUDY CONDUCTED BY: Camfil R&D in collaboration with IVL Swedish Environmental Research Institute.

THIRD PARTY VERIFIER: Martyna Mikusinska, Sweco

IN CASE OF RECOGNISED INDIVIDUAL VERIFIERS:
APPROVED BY: The International EPD® System

PROCEDURE FOR FOLLOW-UP OF DATA DURING EPD VALIDITY INVOLVES THIRD PARTY VERIFIER:
Yes
No



Company information

As a leading manufacturer of premium clean air solutions, Camfil provides commercial and industrial solutions for air filtration and air pollution control that improves worker and equipment productivity, minimises energy use, benefits human health and the environment. More information about the organisation can be found on the website in the section About Camfil.





OWNER OF THE EPD

Camfil AB Sveavägen 56E

111 34 Stockholm, Sweden

CONTACT PERSON

Tobias Zimmer +49 40 307 740 58

tobias.zimmer@camfil.com

Cam-Flo ES

Cam-Flo-ES is a bag filter produced by Camfil s.r.o (Levice, Slovakia) with dimensions according to EN 15805, and filtration classes according to ISO 16890. It consists of a galvanized steel frame and synthetic media, for the particle filtration of air and other gases.

Bag filters, or pocket filters, are used in HVAC applications as final filters in industrial, commercial and residential applications, and also serves as prefilters in HEPA installations to improve indoor air quality and comfort.

The filters in the supply air are used in first and second filter stages, either as complete filtration solution for these applications or as prefilters for cleanroom process applications. The filters are also used in the exhaust air or in recirculation systems to protect the air handling units. Bag filters have a significantly higher dust holding capacity and longer lifetime than other filters.

The service life of bag filters is dependent on the end user preferences. It may vary also for different types of installation and geographical location of the site, where the filter is installed. However, 1 year is an average lifetime of the filter, based on dust loading and related to its pressure drop increase, which results in high energy consumption. In addition, VDI 6022 recommends filter change after 1 year for the first filter stage for hygienic reasons.

UN CPC CODE

CPC 2.1: 43914 – Filtering or purifying machinery and apparatus, for liquids or gases, except oil filters, petrol filters and air intake filters for internal combustion engines. HS 2017: 842139 – Machinery; for filtering or purifying gases, other than intake air filters for internal combustion engines.



CAM-FLO ES ATTRIBUTES

- Full module standard size: 592x592 mm (WxH)
- Available in many different sizes, for more information see product information
- Number of bags for full module: 10
- Depth: 370–640 mm
- Frame material: Galvanized steel
- Media: synthetic

VARIATIONS OF BAG FILTERS INCLUDED IN THIS DECLARATION:

FILTER VARIANT	NO. OF BAGS	LENGTH OF BAGS (MM)	FILTER CLASS ACC. TO ISO16890
0160/640-10	10	640	ePM1 60%
0160/520-10	10	520	ePM1 60%
0160/370-10	10	370	ePM1 60%
0185/640-10	10	640	ePM1 85%
0185/520-10	10	520	ePM1 85%
0185/370-10	10	370	ePM1 85%

Life Cycle Assessment

The life cycle stages included in the assessment are A1-A4 and B6 (Operational energy use). The scope of the EPDs generated corresponds to the so-called cradle-to-gate with options, as described in the PCR for construction products and construction services (v 2.33) used. This means that additional life cycle stages except the mandatory stages A1-A3 are also included, which is A4 (Transport) and B6 (Operational energy).

FUNCTIONAL UNIT / DECLARED UNIT: 1 bag filter.

REFERENCE SERVICE LIFE: One year - derived from hygienic concerns acc. to the guideline VDI 6022.

TIME REPRESENTATIVENESS: Data collection was performed during 2019 and 2021. Data for the processes in A3 represent values for the year 2021. Age of background data range between year 2006 and 2020.

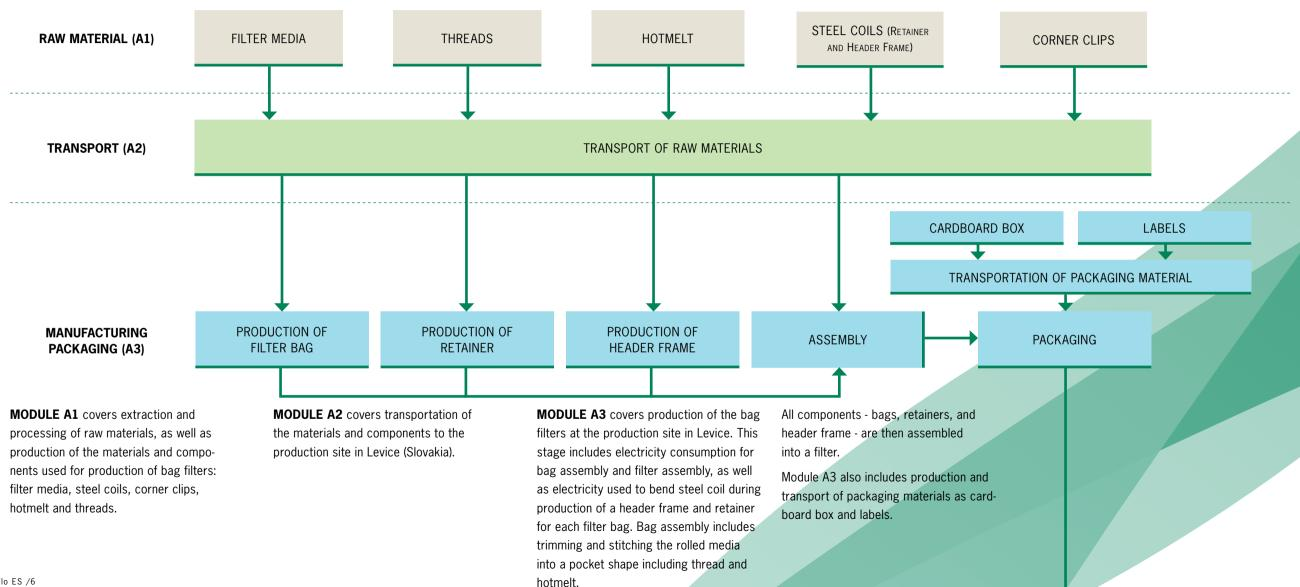
LCA SOFTWARE USED: GaBi ts professional version 10.5.0.78, Service Pack 40.

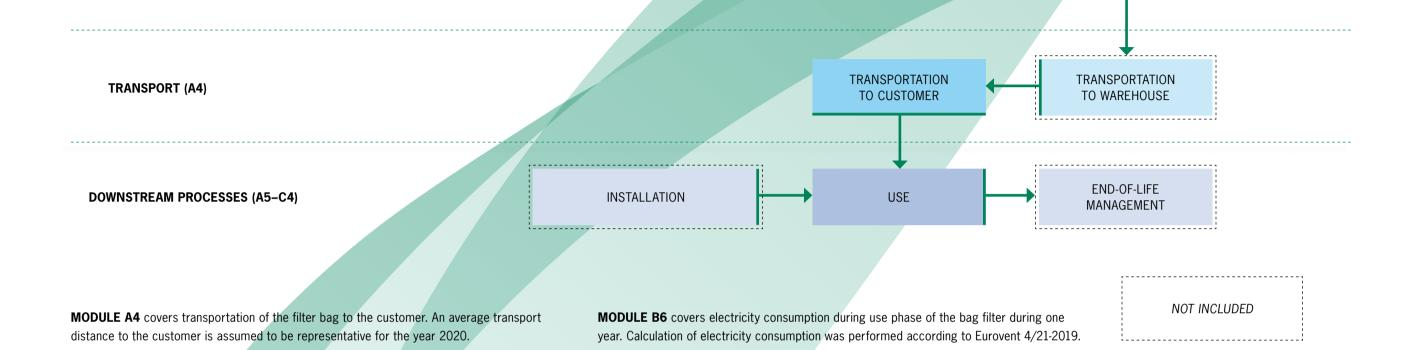
DATABASE USED: Thinkstep Database SP 40, Ecoinvent v. 3.5.

P	RODUCT STA	GE	CONSTR PROCES		USAGE STAGE				END OF LIFE STAGE				RESOURCE RECOVERY STAGE			
Raw materials	Transport	Manufacturing	Transport	Construction installation	Use	Maintenance	Repair	Replacement	Refurbishment	Operational energy use	Operational water use	De-construction demolition	Transport	Waste processing	Disposal	Reuse-Recovery-Recycling-potential
A1	A2	А3	A4	A5	B1	B2	В3	В4	В5	В6	В7	C1	C2	С3	C4	D
X	X	X	X	MND	MND	MND	MND	MND	MND	X	MND	MND	MND	MND	MND	MND

GEOGRAPHICAL SCOPE: Europe – production of materials and components (A1) transportation to the customer (A4) and use (B6); Slovakia – manufacturing (A3), transport to the manufacturing site (A2).

Description of system boundaries:





CUT-OFF CRITERIA:

Close to 100% of all raw material used in the production has been included in the model calculations. In other words, the study applies a cut-off criterion of maximum 5%, which complies with the maximum cut-off criteria established by the standard.

Recycled material enters the system boundaries without any burden from previous life cycles. Recycling processes and transports of the material to the production site are included.

EXCLUDED LIFECYCLE STAGES:

- Impact from production and maintenance of infrastructure and equipment used for the manufacturing of the products was excluded from the study (since it was assumed to have a minor share per one product). However, the electricity used by that equipment was included.
- Business travel of personnel.

- Travel to and from work by personnel.
- The study does not fully cover a cradle-to-grave perspective as the deconstruction, transport to a waste management site and the waste management of the filters are not included.
- Allocation of energy has been excluded as it generates very low contribution to the overall revenue.

Content declaration

ALL MATERIALS / COMPONENTS	SUBSTANCES	WEIGHT %	ENVIRONMENTAL CLASS	HEALTH CLASS
Steel-frame, Galv.		48.4-62.2%		
Steel, Galv.	Steel, Galv. Z100 MAC	(100%)	No	No
Filter media Cam-Flo ES		33.2-45.2%		
Filter media Cam-Flo ES	Polypropylene	100%	No	No
Hot melt		4.1-5.3%		
Hot melt	Wax	(<20%)	No	No
Hot melt	Polymer	(<40%)	No	No
Hot melt	Ester with glycerol	(<0.5%)	No	No
Hot melt	Antioxinant	(<50%)	No	No
Thread		0.5-0.6%		
Thread	Polyester	(100%)	No	No





CAM-FLO ES 0160/640-10 Filter class ePM1 60	O% A1	A2	А3	*A1-A3	A4	В6	TOTAL
Abiotic Depletion (ADP elements) [kg Sb eq.]	8.68E-05	1.24E-08	5.53E-08	8.69E-05	2.64E-08	8.70E-05	1.74E-04
Abiotic Depletion (ADP fossil) [MJ]	2.24E+02	2.20E+00	7.20E+00	2.34E+02	4.59E+00	3.07E+03	3.31E+03
Acidification Potential (AP) [kg SO ₂ eq.]	2.11E-02	4.04E-04	6.87E-04	2.22E-02	8.14E-04	4.68E-01	4.91E-01
Eutrophication Potential (EP) [kg Phosphate eq.]	2.44E-03	9.79E-05	1.95E-04	2.73E-03	1.99E-04	6.17E-02	6.46E-02
Global Warming Potential (GWP 100 years) [kg CO ₂ eq.]	1.30E+01	1.63E-01	8.50E-01	1.40E+01	3.39E-01	2.76E+02	2.90E+02
Ozone depletion [kg CFC-11 eq.]	4.54E-08	2.82E-17	5.10E-12	4.54E-08	5.91E-17	8.94E-12	4.54E-08
Photochemical Ozone Creation Potential (POCP) [kg Ethene eq.]	3.45E-03	**-1.05E-04	2.06E-05	3.36E-03	**-3.01E-04	3.93E-02	4.24E-02

0160/640-10

^{*} A1-A3 mandatory stages.

^{**} The negative values for POCP for module A2 and A4 can be explained by the fact that NO has a reducing POCP effect as it reduces the ozone level. During night NO and O_2 react to NO_2 and O_3 and O_4 are duction of the POCP is taking place. So net negative impacts occur when $NO > NO_2$.

CAM-FLO ES 0160/520-10 Filter class ePM1 60%	A1	A2	А3	*A1-A3	A4	В6	TOTAL
Abiotic Depletion (ADP elements) [kg Sb eq.]	8.65E-05	1.13E-08	5.46E-08	8.66E-05	2.43E-08	1.17E-04	2.04E-04
Abiotic Depletion (ADP fossil) [MJ]	1.90E+02	2.02E+00	7.15E+00	1.99E+02	4.23E+00	4.15E+03	4.36E+03
Acidification Potential (AP) [kg SO ₂ eq.]	1.91E-02	3.74E-04	6.78E-04	2.02E-02	7.50E-04	6.32E-01	6.52E-01
Eutrophication Potential (EP) [kg Phosphate eq.]	2.12E-03	9.07E-05	1.93E-04	2.40E-03	1.83E-04	8.33E-02	8.59E-02
Global Warming Potential (GWP 100 years) [kg CO ₂ eq.]	1.13E+01	1.49E-01	8.01E-01	1.22E+01	3.12E-01	3.73E+02	3.85E+02
Ozone depletion [kg CFC-11 eq.]	4.54E-08	2.58E-17	5.10E-12	4.54E-08	5.44E-17	1.21E-11	4.54E-08
Photochemical Ozone Creation Potential (POCP) [kg Ethene eq.]	3.12E-03	**-9.57E-05	1.97E-05	3.05E-03	**-2.78E-04	5.31E-02	5.59E-02

0160/520-10

^{*} A1-A3 mandatory stages.

^{**} The negative values for POCP for module A2 and A4 can be explained by the fact that NO has a reducing POCP effect as it reduces the ozone level. During night NO and O_2 react to NO_2 and O_3 and a reduction of the POCP is taking place. So net negative impacts occur when $NO > NO_2$.

CAM-FLO ES 0160/370-10 Filter class ePM1 60%	A1	A2	А3	*A1-A3	A4	В6	TOTAL
Abiotic Depletion (ADP elements) [kg Sb eq.]	8.61E-05	9.97E-09	5.36E-08	8.62E-05	2.17E-08	1.72E-04	2.58E-04
Abiotic Depletion (ADP fossil) [MJ]	1.46E+02	1.78E+00	7.09E+00	1.55E+02	3.77E+00	6.08E+03	6.24E+03
Acidification Potential (AP) [kg SO ₂ eq.]	1.66E-02	3.37E-04	6.65E-04	1.76E-02	6.69E-04	9.24E-01	9.43E-01
Eutrophication Potential (EP) [kg Phosphate eq.]	1.72E-03	8.18E-05	1.91E-04	1.99E-03	1.63E-04	1.22E-01	1.24E-01
Global Warming Potential (GWP 100 years) [kg CO ₂ eq.]	9.11E+00	1.32E-01	7.37E-01	9.98E+00	2.79E-01	5.46E+02	5.56E+02
Ozone depletion [kg CFC-11 eq.]	4.54E-08	2.27E-17	5.10E-12	4.54E-08	4.85E-17	1.77E-11	4.54E-08
Photochemical Ozone Creation Potential (POCP) [kg Ethene eq.]	2.72E-03	**-8.34E-05	1.86E-05	2.65E-03	**-2.48E-04	7.78E-02	8.02E-02

0160/370-10

^{*} A1-A3 mandatory stages.

^{**} The negative values for POCP for module A2 and A4 can be explained by the fact that NO has a reducing POCP effect as it reduces the ozone level. During night NO and O_2 react to NO_2 and O_3 and a reduction of the POCP is taking place. So net negative impacts occur when $NO > NO_2$.

0.1	OF	1610	10
UL	00/	04 0	-IU

CAM-FLO ES 0185/640-10 Filter class ePM1	85% A1	A2	А3	*A1-A3	A4	В6	TOTAL
Abiotic Depletion (ADP elements) [kg Sb eq.]	8.68E-05	1.23E-08	5.53E-08	8.69E-05	2.62E-08	1.19E-04	2.06E-04
Abiotic Depletion (ADP fossil) [MJ]	2.21E+02	2.18E+00	7.20E+00	2.30E+02	4.55E+00	4.21E+03	4.44E+03
Acidification Potential (AP) [kg SO2 eq.]	2.09E-02	4.01E-04	6.86E-04	2.20E-02	8.07E-04	6.40E-01	6.63E-01
Eutrophication Potential (EP) [kg Phosphate eq.]	2.40E-03	9.71E-05	1.95E-04	2.69E-03	1.97E-04	8.44E-02	8.73E-02
Global Warming Potential (GWP 100 years) [kg CO ₂ eq.]	1.28E+01	1.62E-01	8.44E-01	1.38E+01	3.36E-01	3.78E+02	3.92E+02
Ozone depletion [kg CFC-11 eq.]	4.54E-08	2.79E-17	5.10E-12	4.54E-08	5.86E-17	1.22E-11	4.54E-08
Photochemical Ozone Creation Potential (POCP) [kg Ethene eq.]	3.41E-03	**-1.04E-04	2.05E-05	3.33E-03	**-2.99E-04	5.38E-02	5.69E-02

^{*} A1-A3 mandatory stages.

^{**} The negative values for POCP for module A2 and A4 can be explained by the fact that NO has a reducing POCP effect as it reduces the ozone level. During night NO and O_2 react to NO_2 and O_2 and a reduction of the POCP is taking place. So net negative impacts occur when $NO > NO_2$.

CAM-FLO ES 0185/520-10 Filter class ePM	1 85% A1	A2	А3	*A1-A3	A4	В6	TOTAL
Abiotic Depletion (ADP elements) [kg Sb eq.]	8.65E-05	1.12E-08	5.46E-08	8.65E-05	2.42E-08	1.36E-04	2.22E-04
Abiotic Depletion (ADP fossil) [MJ]	1.87E+02	2.00E+00	7.15E+00	1.96E+02	4.20E+00	4.80E+03	5.00E+03
Acidification Potential (AP) [kg SO2 eq.]	1.89E-02	3.72E-04	6.77E-04	2.00E-02	7.44E-04	7.30E-01	7.50E-01
Eutrophication Potential (EP) [kg Phosphate eq.]	2.09E-03	9.01E-05	1.93E-04	2.37E-03	1.81E-04	9.62E-02	9.88E-02
Global Warming Potential (GWP 100 years) [kg CO ₂ eq.]	1.11E+01	1.48E-01	7.95E-01	1.21E+01	3.10E-01	4.31E+02	4.43E+02
Ozone depletion [kg CFC-11 eq.]	4.54E-08	2.55E-17	5.10E-12	4.54E-08	5.40E-17	1.40E-11	4.54E-08
Photochemical Ozone Creation Potential (POCP) [kg Ethene eq.]	3.09E-03	**-9.48E-05	1.97E-05	3.02E-03	**-2.75E-04	6.14E-02	6.42E-02

^{*} A1-A3 mandatory stages.

^{**} The negative values for POCP for module A2 and A4 can be explained by the fact that NO has a reducing POCP effect as it reduces the ozone level. During night NO and O_2 react to NO_2 and O_3 and a reduction of the POCP is taking place. So net negative impacts occur when $NO > NO_2$.

0185/370-10

CAM-FLO ES 0185/370-10 Filter class e	PM1 85% A1	A2	А3	*A1-A3	A4	В6	TOTAL
Abiotic Depletion (ADP elements) [kg Sb eq.]	8.61E-05	9.90E-09	5.36E-08	8.61E-05	2.16E-08	2.29E-04	3.15E-04
Abiotic Depletion (ADP fossil) [MJ]	1.44E+02	1.77E+00	7.09E+00	1.53E+02	3.75E+00	8.08E+03	8.24E+03
Acidification Potential (AP) [kg SO2 eq.]	1.64E-02	3.36E-04	6.65E-04	1.74E-02	6.65E-04	1.23E+00	1.25E+00
Eutrophication Potential (EP) [kg Phosphate eq.]	1.70E-03	8.14E-05	1.91E-04	1.97E-03	1.62E-04	1.62E-01	1.64E-01
Global Warming Potential (GWP 100 years) [kg CO ₂ eq.]	8.99E+00	1.31E-01	7.34E-01	9.86E+00	2.77E-01	7.25E+02	7.35E+02
Ozone depletion [kg CFC-11 eq.]	4.54E-08	2.26E-17	5.10E-12	4.54E-08	4.83E-17	2.35E-11	4.54E-08
Photochemical Ozone Creation Potential (POCP) [kg Ethene eq.]	2.70E-03	**-8.28E-05	1.86E-05	2.63E-03	**-2.46E-04	1.03E-01	1.06E-01

^{*} A1-A3 mandatory stages.

^{**} The negative values for POCP for module A2 and A4 can be explained by the fact that NO has a reducing POCP effect as it reduces the ozone level. During night NO and O_2 react to NO_2 and O_3 and O_4 are duction of the POCP is taking place. So net negative impacts occur when $NO > NO_2$.

Use of resources		01	60)/(54	0-	10
CAM-FLO ES 0160/640-10 Filter class ePM1 60%	A1	A2	А3	*A1-A3	A4	В6	TOTAL
01. Use of renewable primary energy (PERE) [MJ]	2.88E+01	1.19E-01	1.11E+00	3.01E+01	2.58E-01	2.29E+03	2.32E+03
02. Primary energy resources used as raw materials (PERM) [MJ]	0.00E+00						
03. Total use of renewable primary energy resources (PERT) [MJ]	2.88E+01	1.19E-01	1.11E+00	3.01E+01	2.58E-01	2.29E+03	2.32E+03
04. Use of non-renewable primary energy (PENRE) [MJ]	1.77E+02	2.22E+00	8.69E+00	1.87E+02	4.62E+00	4.96E+03	5.16E+03
05. Non-renewable primary energy resources used as raw materials (PENRM) [MJ]	6.25E+01	0.00E+00	0.00E+00	6.25E+01	0.00E+00	0.00E+00	6.25E+01
06. Total use of non-renewable primary energy resources (PENRT) [MJ]	2.39E+02	2.22E+00	8.69E+00	2.50E+02	4.62E+00	4.96E+03	5.22E+03
07. Input of secondary material (SM) [kg]	0.00E+00						
08. Use of renewable secondary fuels (RSF) [MJ]	0.00E+00						
09. Use of non-renewable secondary fuels (NRSF) [MJ]	0.00E+00						
10. Use of net fresh water (FW) [m ³]	3.89E-02	1.37E-04	9.12E-03	4.82E-02	2.95E-04	2.22E+00	2.27E+00

^{*} A1-A3 mandatory stages.

0160/520-10

CAM-FLO ES 0160/520-10 Filter class ePM1 60%	A1	A2	А3	*A1-A3	A4	В6	TOTAL
01. Use of renewable primary energy (PERE) [MJ]	2.36E+01	1.09E-01	1.09E+00	2.48E+01	2.37E-01	3.09E+03	3.12E+03
02. Primary energy resources used as raw materials (PERM) [MJ]	0.00E+00	0.00E+00	0.00E+00	0.00E+00	0.00E+00	0.00E+00	0.00E+00
03. Total use of renewable primary energy resources (PERT) [MJ]	2.36E+01	1.09E-01	1.09E+00	2.48E+01	2.37E-01	3.09E+03	3.12E+03
04. Use of non-renewable primary energy (PENRE) [MJ]	1.51E+02	2.03E+00	8.60E+00	1.62E+02	4.26E+00	6.71E+03	6.87E+03
05. Non-renewable primary energy resources used as raw materials (PENRM) [MJ]	5.08E+01	0.00E+00	0.00E+00	5.08E+01	0.00E+00	0.00E+00	5.08E+01
06. Total use of non-renewable primary energy resources (PENRT) [MJ]	2.02E+02	2.03E+00	8.60E+00	2.13E+02	4.26E+00	6.71E+03	6.92E+03
07. Input of secondary material (SM) [kg]	0.00E+00	0.00E+00	0.00E+00	0.00E+00	0.00E+00	0.00E+00	0.00E+00
08. Use of renewable secondary fuels (RSF) [MJ]	0.00E+00	0.00E+00	0.00E+00	0.00E+00	0.00E+00	0.00E+00	0.00E+00
09. Use of non-renewable secondary fuels (NRSF) [MJ]	0.00E+00	0.00E+00	0.00E+00	0.00E+00	0.00E+00	0.00E+00	0.00E+00
10. Use of net fresh water (FW) [m ³]	3.21E-02	1.24E-04	9.00E-03	4.12E-02	2.71E-04	3.00E+00	3.05E+00

^{*} A1-A3 mandatory stages.

Use of resources		01	60		37	0-1	10
CAM-FLO ES 0160/370-10 Filter class ePM1 60%	A1	A2	А3	*A1-A3	A4	В6	TOTAL
01. Use of renewable primary energy (PERE) [MJ]	1.72E+01	9.54E-02	1.06E+00	1.83E+01	2.12E-01	4.53E+03	4.55E+03
02. Primary energy resources used as raw materials (PERM) [MJ]	0.00E+00						
03. Total use of renewable primary energy resources (PERT) [MJ]	1.72E+01	9.54E-02	1.06E+00	1.83E+01	2.12E-01	4.53E+03	4.55E+03
04. Use of non-renewable primary energy (PENRE) [MJ]	1.19E+02	1.79E+00	8.49E+00	1.30E+02	3.80E+00	9.81E+03	9.95E+03
05. Non-renewable primary energy resources used as raw materials (PENRM) [MJ]	3.61E+01	0.00E+00	0.00E+00	3.61E+01	0.00E+00	0.00E+00	3.61E+01
06. Total use of non-renewable primary energy resources (PENRT) [MJ]	1.56E+02	1.79E+00	8.49E+00	1.66E+02	3.80E+00	9.81E+03	9.98E+03
07. Input of secondary material (SM) [kg]	0.00E+00						
08. Use of renewable secondary fuels (RSF) [MJ]	0.00E+00						
09. Use of non-renewable secondary fuels (NRSF) [MJ]	0.00E+00						
10. Use of net fresh water (FW) [m³]	2.36E-02	1.09E-04	8.84E-03	3.25E-02	2.42E-04	4.40E+00	4.43E+00

^{*} A1-A3 mandatory stages.

0185/640-10

CAM-FLO ES 0185/640-10 Filter class ePM1 85%	A1	A2	А3	*A1-A3	A4	В6	TOTAL
01. Use of renewable primary energy (PERE) [MJ]	2.82E+01	1.18E-01	1.11E+00	2.94E+01	2.55E-01	3.14E+03	3.17E+03
02. Primary energy resources used as raw materials (PERM) [MJ]	0.00E+00						
03. Total use of renewable primary energy resources (PERT) [MJ]	2.82E+01	1.18E-01	1.11E+00	2.94E+01	2.55E-01	3.14E+03	3.17E+03
04. Use of non-renewable primary energy (PENRE) [MJ]	1.74E+02	2.20E+00	8.69E+00	1.85E+02	4.58E+00	6.79E+03	6.98E+03
05. Non-renewable primary energy resources used as raw materials (PENRM) [MJ]	6.11E+01	0.00E+00	0.00E+00	6.11E+01	0.00E+00	0.00E+00	6.11E+01
06. Total use of non-renewable primary energy resources (PENRT) [MJ]	2.35E+02	2.20E+00	8.69E+00	2.46E+02	4.58E+00	6.79E+03	7.04E+03
07. Input of secondary material (SM) [kg]	0.00E+00						
08. Use of renewable secondary fuels (RSF) [MJ]	0.00E+00						
09. Use of non-renewable secondary fuels (NRSF) [MJ]	0.00E+00						
10. Use of net fresh water (FW) [m ³]	3.82E-02	1.35E-04	9.11E-03	4.74E-02	2.92E-04	3.04E+00	3.09E+00

^{*} A1-A3 mandatory stages.

0185/520-10

CAM-FLO ES 0185/520-10 Filter class ePM1 85%	A1	A2	А3	*A1-A3	A4	В6	TOTAL
01. Use of renewable primary energy (PERE) [MJ]	2.32E+01	1.08E-01	1.09E+00	2.44E+01	2.35E-01	3.58E+03	3.60E+03
02. Primary energy resources used as raw materials (PERM) [MJ]	0.00E+00						
03. Total use of renewable primary energy resources (PERT) [MJ]	2.32E+01	1.08E-01	1.09E+00	2.44E+01	2.35E-01	3.58E+03	3.60E+03
04. Use of non-renewable primary energy (PENRE) [MJ]	1.49E+02	2.01E+00	8.60E+00	1.60E+02	4.22E+00	7.75E+03	7.91E+03
05. Non-renewable primary energy resources used as raw materials (PENRM) [MJ]	4.96E+01	0.00E+00	0.00E+00	4.96E+01	0.00E+00	0.00E+00	4.96E+01
06. Total use of non-renewable primary energy resources (PENRT) [MJ]	1.99E+02	2.01E+00	8.60E+00	2.09E+02	4.22E+00	7.75E+03	7.96E+03
07. Input of secondary material (SM) [kg]	0.00E+00						
08. Use of renewable secondary fuels (RSF) [MJ]	0.00E+00						
09. Use of non-renewable secondary fuels (NRSF) [MJ]	0.00E+00						
10. Use of net fresh water (FW) [m³]	3.15E-02	1.23E-04	8.99E-03	4.06E-02	2.69E-04	3.47E+00	3.51E+00

^{*} A1-A3 mandatory stages.

0185/370-10

CAM-FLO ES 0185/370-10 Filter class ePM1 85%	A1	A2	А3	*A1-A3	A4	В6	TOTAL
01. Use of renewable primary energy (PERE) [MJ]	1.68E+01	9.47E-02	1.06E+00	1.80E+01	2.10E-01	6.02E+03	6.04E+03
02. Primary energy resources used as raw materials (PERM) [MJ]	0.00E+00						
03. Total use of renewable primary energy resources (PERT) [MJ]	1.68E+01	9.47E-02	1.06E+00	1.80E+01	2.10E-01	6.02E+03	6.04E+03
04. Use of non-renewable primary energy (PENRE) [MJ]	1.18E+02	1.78E+00	8.49E+00	1.28E+02	3.78E+00	1.30E+04	1.32E+04
05. Non-renewable primary energy resources used as raw materials (PENRM) [MJ]	3.53E+01	0.00E+00	0.00E+00	3.53E+01	0.00E+00	0.00E+00	3.53E+01
06. Total use of non-renewable primary energy resources (PENRT) [MJ]	1.53E+02	1.78E+00	8.49E+00	1.63E+02	3.78E+00	1.30E+04	1.32E+04
07. Input of secondary material (SM) [kg]	0.00E+00						
08. Use of renewable secondary fuels (RSF) [MJ]	0.00E+00						
09. Use of non-renewable secondary fuels (NRSF) [MJ]	0.00E+00						
10. Use of net fresh water (FW) [m³]	2.31E-02	1.09E-04	8.84E-03	3.21E-02	2.41E-04	5.84E+00	5.88E+00

^{*} A1-A3 mandatory stages.

Waste production and output flows

Waste production and output flows		01	60/	640-	10	0160)/52	0-10
CAM-	FLO ES Filter class ePM1 60%	A1	A2	А3	*A1-A3	A4	В6	TOTAL
	01. Hazardous waste disposed (HWD) [kg]	1.24E-07	1.08E-10	2.67E-09	1.27E-07	2.33E-10	1.32E-06	1.45E-06
	02. Non-hazardous waste disposed (NHWD) [kg]	1.14E-01	3.26E-04	4.03E-03	1.19E-01	6.86E-04	3.53E+00	3.65E+00
-10	03. Radioactive waste disposed (RWD) [kg]	5.58E-03	2.67E-06	5.73E-04	6.16E-03	5.59E-06	7.37E-01	7.44E-01
0160/640-10	04. Components for reuse [kg]	0.00E+00						
016	05. Materials for recycling [kg]	0.00E+00						
	06. Materials for energy recovery [kg]	0.00E+00						
	07. Exported energy [MJ]	0.00E+00						
	01. Hazardous waste disposed (HWD) [kg]	1.01E-07	9.85E-11	2.61E-09	1.04E-07	2.14E-10	1.78E-06	1.88E-06
	02. Non-hazardous waste disposed (NHWD) [kg]	9.30E-02	2.97E-04	3.66E-03	9.70E-02	6.32E-04	4.77E+00	4.87E+00
-10	03. Radioactive waste disposed (RWD) [kg]	4.65E-03	2.44E-06	5.56E-04	5.21E-03	5.15E-06	9.96E-01	1.00E+00
0160/520-10	04. Components for reuse [kg]	0.00E+00						
016	05. Materials for recycling [kg]	0.00E+00						
	06. Materials for energy recovery [kg]	0.00E+00						
	07. Exported energy [MJ]	0.00E+00						

^{*} A1-A3 mandatory stages.

Waste production and output flows

CAM-FLO ES Filter class ePM1 60/85% **A1 A2** А3 *A1-A3 **TOTAL** 01. Hazardous waste disposed (HWD) [kg] 7.20E-08 8.66E-11 2.53E-09 7.47E-08 1.91E-10 2.60E-06 2.68E-06 02. Non-hazardous waste disposed (NHWD) [kg] 6.64E-02 2.62E-04 3.17E-03 6.99E-02 5.64E-04 6.98E+00 7.05E+00 03. Radioactive waste disposed (RWD) [kg] 3.48E-03 2.15E-06 5.36E-04 4.02E-03 4.59E-06 1.46E+00 1.46E+00 0160/370-10 0.00E+00 0.00E+00 04. Components for reuse [kg] 0.00E+000.00E+000.00E+000.00E+00 0.00E+0005. Materials for recycling [kg] 0.00E+000.00E+000.00E+000.00E+00 0.00E+00 0.00E+00 0.00E+0006. Materials for energy recovery [kg] 0.00E+000.00E+00 0.00E+00 0.00E+00 0.00E+00 0.00E+00 0.00E+0007. Exported energy [MJ] 0.00E+00 0.00E+00 0.00E+000.00E+00 0.00E+00 0.00E+00 0.00E+00 01. Hazardous waste disposed (HWD) [kg] 1.22E-07 1.07E-10 2.67E-09 1.24E-07 2.31E-10 1.80E-06 1.93E-06 02. Non-hazardous waste disposed (NHWD) [kg] 3.22E-04 3.99E-03 6.81E-04 4.83E+00 4.95E+00 1.12E-01 1.16E-01 03. Radioactive waste disposed (RWD) [kg] 5.48E-03 2.65E-06 5.73E-04 6.05E-03 5.54E-06 1.01E+00 1.02E+00 0185/640-10 04. Components for reuse [kg] 0.00E+00 0.00E+00 0.00E+00 0.00E+00 0.00E+00 0.00E+00 0.00E+0005. Materials for recycling [kg] 0.00E+000.00E+000.00E+000.00E+00 0.00E+00 0.00E+00 0.00E+0006. Materials for energy recovery [kg] 0.00E+00 0.00E+000.00E+00 0.00E+00 0.00E+000.00E+000.00E+000.00E+000.00E+00 0.00E+0007. Exported energy [MJ] 0.00E+000.00E+000.00E+000.00E+00

370-10 0185/640-10

^{*} A1-A3 mandatory stages.

Waste production and output flows

0185/520-10 0185/370-10 **CAM-FLO ES** Filter class ePM1 85% **A1 A2** А3 *A1-A3 **TOTAL** 01. Hazardous waste disposed (HWD) [kg] 9.89E-08 9.77E-11 2.61E-09 1.02E-07 2.06E-06 2.16E-06 2.13E-10 02. Non-hazardous waste disposed (NHWD) [kg] 9.10E-02 2.95E-04 3.62E-03 9.50E-02 6.27E-04 5.51E+00 5.61E+00 03. Radioactive waste disposed (RWD) [kg] 4.56E-03 2.42E-06 5.56E-04 5.12E-03 5.11E-06 1.15E+00 1.16E+00 0185/520-10 0.00E+00 0.00E+00 04. Components for reuse [kg] 0.00E+000.00E+000.00E+000.00E+00 0.00E+0005. Materials for recycling [kg] 0.00E+000.00E+000.00E+000.00E+00 0.00E+00 0.00E+00 0.00E+0006. Materials for energy recovery [kg] 0.00E+000.00E+000.00E+000.00E+00 0.00E+00 0.00E+00 0.00E+0007. Exported energy [MJ] 0.00E+00 0.00E+00 0.00E+00 0.00E+00 0.00E+00 0.00E+00 0.00E+0001. Hazardous waste disposed (HWD) [kg] 7.05E-08 8.60E-11 2.53E-09 7.31E-08 1.90E-10 3.46E-06 3.54E-06 02. Non-hazardous waste disposed (NHWD) [kg] 6.50E-02 2.60E-04 3.15E-03 6.84E-02 9.28E+00 9.35E+00 5.61E-04 03. Radioactive waste disposed (RWD) [kg] 3.42E-03 2.14E-06 5.36E-04 3.96E-03 4.57E-06 1.94E+00 1.94E+00 0185/370-10 04. Components for reuse [kg] 0.00E+00 0.00E+00 0.00E+00 0.00E+00 0.00E+00 0.00E+00 0.00E+00 05. Materials for recycling [kg] 0.00E+000.00E+000.00E+000.00E+00 0.00E+00 0.00E+00 0.00E+00 06. Materials for energy recovery [kg] 0.00E+00 0.00E+00 0.00E+00 0.00E+00 0.00E+00 0.00E+000.00E+00 0.00E+000.00E+00 0.00E+00 07. Exported energy [MJ] 0.00E+000.00E+00 0.00E+000.00E+00

^{*} A1-A3 mandatory stages.





USE OF THE PRODUCT

To ensure the efficient and sustainable performance of the filter, the end user is obliged to guarantee specific operational conditions. Detailed information about the use of Cam-Flo ES is included in product data sheet for <u>Cam-Flo ES</u>.



INSTRUCTIONS FOR STORAGE. HANDLING AND MAINTENANCE

Construction of the bag filter requires a certain method for storing, handling and maintaining the product. Our recommendations are described in <u>Handling and maintenance instruction for bag filters</u>.



FILTER LIFETIME

Bag filters are designed to serve efficiently during a certain period, which depends on several factors. An unambiguous way to define the adequate filter lifetime is described in standard EN 13053. This method is dependent on the filter resistance and is determined by the final pressure drop. According to EN 13053, the final pressure drop is reached when the initial pressure drop has increased by 100 Pa (initial dP + 100 Pa), or initial pressure drop x3 (whichever is lower). Another way to specify the lifetime of the filter is described in the guideline VDI 6022. This method is derived from hygienic concerns and recommends filter change after 1 year for the first filter stage.



END OF LIFE

Construction of the Cam-Flo ES makes the filter suitable for one-time use only. Moreover, filter fixed assembly is a limiting factor to dismount specific parts of the product. The recommended method of disposal of filters with steel frame is by incineration, which takes place in certified facilities where the steel can be recycled after the incineration.



SUSTAINABILITY

The mission of Camfil is to protect the health of people, processes & the environment, hence the organization has been sustainable from day one of its inception. Camfil is committed to sustainability from design to delivery and across the complete product life cycle. Complex information about how Camfil addresses environmental concerns are described on the website and can be found in the section <u>Sustainability</u>.



References

Eurovent 4/21-2019, 2019. Energy efficiency evaluation of air filters for general ventilation purposes, Fourth edition.

Camfil, 2021. Life cycle assessment of selected bag filters produced in Levice, Slovakia: to be used for Environmental Product Declarations, October 2021.

Thinkstep AG, 2019. GaBi Database & Modelling Principles, February 2019.

Thinkstep AG, 2020. Leinfelden-Echterdingen GaBi Software-System and Database for Life Cycle Engineering, Thinkstep Database: SP 40, DB version 10.5.0.78.

The International EPD® System 2020. Construction products and construction services, Product Category Rules (PCR), date 2020-09-18, version 2.33 valid until 2021-12-31.

Wernet, G. et al., 2016. The ecoinvent database version 3 (part I): overview and methodology. The International Journal of Life Cycle Assessment, 21(9), p. 1218–1230.

EPD International, 2019. General Programme Instructions for the International EPD® System. Version 3.01. www.environdec.com

CAMFIL - A GLOBAL LEADER IN AIR FILTERS AND CLEAN AIR SOLUTIONS.

For more than half a century, Camfil has been helping people breathe cleaner air. As a leading manufacturer of premium clean air solutions, we provide commercial and industrial systems for air filtration and air pollution control that improve worker and equipment productivity, minimize energy use, and benefit human health and the environment.

We firmly believe that the best solutions for our customers are the best solutions for our planet, too. That's why every step of the way – from design to delivery and across the product life cycle – we consider the impact of what we do on people and on the world

around us. Through a fresh approach to problem-solving, innovative design, precise process control and a strong customer focus we aim to conserve more, use less and find better ways – so we can all breathe easier.

The Camfil Group is headquartered in Stockholm, Sweden, and has manufacturing sites, R&D centres and local sales offices worldwide, and are growing. We proudly serve and support customers in a wide variety of industries and in communities across the world. To discover how Camfil can help you to protect people, processes and the environment, visit us at 1

